Dec 2016

EMPLOYMENT TRENDS REPORT

Movember JOB GAINS



178K TOTAL JOBS

Total NONFARM PAYROLL EMPLOYMENT GAINS



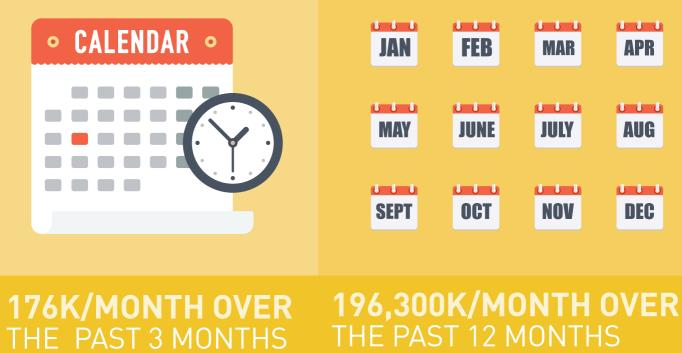
OCT

NOV

178K

JJJ JAN FEB MAR

Average MONTHLY GAINS



JULY AUG DEC OCT

Total NONFARM PAYROLL JOB GAINS

PROFESSIONAL AND BUSINESS SERVICES

HEALTH CARE

28K

63K

CONSTRUCTION

19K

34.4 NONFARM PAYROLL HOURS

PROFESSIONAL AND BUSINESS SERVICES

SAW THE LARGEST GAINS




3.3

FACTORY OVERTIME HOURS

40.6 MANUFACTURING HOURS

Average WORK WEEK



33.6 PRODUCTION AND NONSUPERVISORY HOURS

Unemployment RATE

PRODUCTION &



Average HOURLY PAY

2.5% AVG. HOURLY **EARNINGS INCREASED** 2.5% OVER THE YEAR



NONSUPERVISORY

44

PRODUCTION &

UNEMPLOYMENT

RATE DECREASED TO



seekers to pursue new flexible and permanent

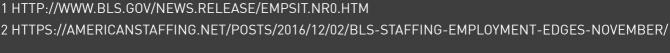
THE AMERICAN STAFFING ASSOCIATION U.S. STAFFING INDUSTRY

PRESIDENT AND CHIEF EXECUTIVE OFFICER OF

0.5%

RICHARD WAHLQUIST

STAFFING EMPLOYMENT UP .5% FROM OCTOBER AND UP 1.9% FROM NOVERMBER 2015 YEAR-TO-YEAR STAFFING JOB GROWTH AVERAGED 1.9% PER MONTH OVER THE PAST 12 MONTHS



Sources